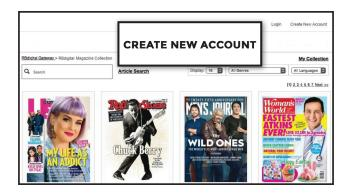


# Magazine App User Guide

Search, check out and read the best in magazines through mobile apps

# **Register in Browser**

Click CREATE NEW ACCOUNT to register.



# **Get Apps**

Install apps to download titles to mobile devices.



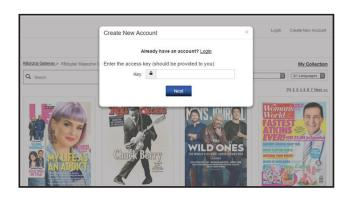
### **Access Menu**

Select MAGAZINES to browse your library's magazine collection.



#### **Enter Account Information**

All users need their own account.



### Sign In

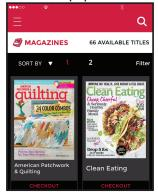
Use existing log-in credentials.

(Don't have an account? Register in your library's website before using app.)



## **Browse Magazine Collection**

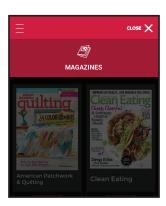
Sort or filter magazines by genre/category, date added, newly added, most popular and issue date.





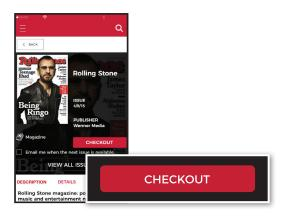
#### **Click Search**

Select media type and search by title.



## **Check Out Magazines**

View description, adjust checkout duration and select CHECKOUT.



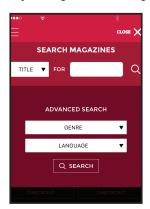
# **Read Magazines**

Swipe left to turn pages.



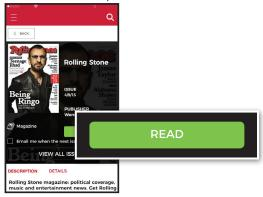
### **Use Advanced Search**

Search by title, genre and language.



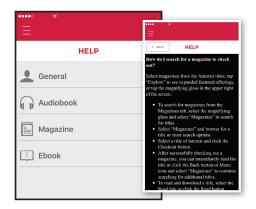
### **Download Magazines**

Select READ to download and read title. (Select RETURN or RENEW to update checkout status.)



# **Get Help**

Select "Magazine" for support with magazines.



Note: Your library may have RBdigital audiobooks and eBooks in a different collection.

Go to the eResources on your library's website for more information and to set up an additional account.